GPS Antenna Module

MODEL: GAM-25

Compact & Sensitive GPS Antenna Module with Excellent Signal Amplification for Mobile Applications



- Operation temperature: -30℃ to +80℃
- Input Voltage: 2.5V~5.5V
- Frequency range: 1575.42+1.023MHz
- Gain: 28dB Typ.

GAM-25 is the most compact GPS antenna module currently available on the market, thanks to our cutting-edge technology that makes the device the tiniest possible without sacrificing performance. With comprehensive coverage almost all the way to the horizon, it performs excellently in foliage or urban canyon environment. Featuring diminutive but substantial enclosure plus unparalleled performance, **GAM-25** is compatible with almost every GPS receiver model available on the market and provides a perfect alternative for a vast range of GPS applications in the fields of AVL, vehicle navigation, aviation and military.

SPECIFICATIONS:

Specification	
Physical Condition	
Dimension	25mm (L) x 25mm (W) x 8mm (H) /(or 6mm)
Weight	>6 grams
Environmental Conditions	
Operation temperature	-30°C to +80°C
Storage temperature	-40°C to +100°C
Relative Humidity	40% to 95%
Electrical Specifications	
Input voltage	2.5V~5.5V
Power Consumption	at 2.5V 6.6mA Typ.

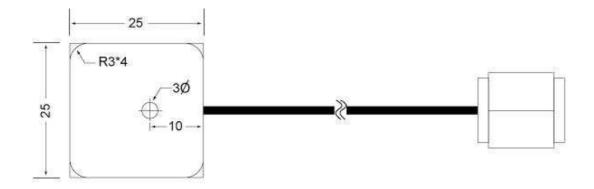
	at 3.0V 8.6mA Typ.
	at 4.0V 12.6mA Typ.
	at 5.0V 16.6mA Typ.
Antenna	
Frequency range	1575.42 ± 1.023 MHz
Gain at 10° elevation	-1 dBic Typ.
Gain at Zenith	5.0 dBic Typ.
Bandwidth	10 MHz min. @S11≤-10 dB
Polarization	RHCP
Axial Ratio	3.0dB Typ.
LNA	
Frequency range	1575.42 ± 1.023 MHz
Gain	28dB Typ.
Noise Figure	1.5 Typ.
	20dB 25dB @ fo+/- 50MHz
Filter	30dB 35dB @ fo+/- 100MHz
	* fo=1575.42MHz
Output Impedance	50 ohm
Output VSWR	2.0 max.
Total Specifications(Through Antenna, LNA	A, Cable and Connector)
Frequency range	1575.42 +/- 1.023 MHz
Gain	At 90° vertical to sky 30 ± 4.5dBi
	(cable loss) Note:1
	Mounted on the 60mm x 60mm square ground plane
Output Impedance	50 ohm
VSWR	2.0 max.

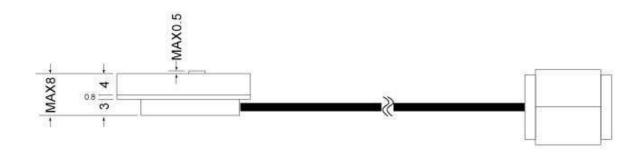
 $^{*\}ensuremath{\mathsf{This}}$ specification is subject to change without prior notice

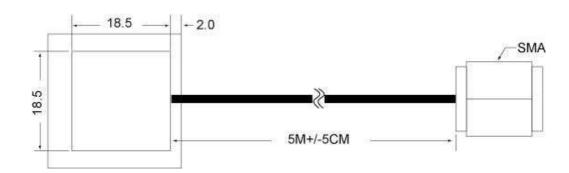
Note:1:Cable Loss=(-1.2dB/m)

Data Updated: Jan 11, 2006

OUTLINE:







Unite: mm